Fall 2024 Team Parent Meeting

Team Parent Responsibilities:

- Collecting player dues for team party and coach gift.
- Making sure parents volunteer to bring snacks, keep score during home games and keep pitch count during away games.
- Snacks and scorekeepers. Team parents should organize who brings snacks after games, and who keeps score during home games. This is best with at least 2 people, one to keep the book, and one to handle the scoreboard remote. For kid pitch divisions, the visiting team will need to have someone to keep track of the pitch count. All the score and pitch count books and the scoreboard remotes are housed in the Quad building. They must be returned after your game, unless there is a team playing right after your game.

Score keeping tutorial video: https://youtu.be/Ei6DGH_Y6Q8

Traditional player dues: \$10 coach gift, \$10-15 for team party. Talk with your team's parents and coaches about what they feel comfortable with in regards to player fees. It is not mandatory to have a coach's gift or team party, but highly encouraged.

Team Parties: someone's house, at the field near the playground, trampoline park, etc.

Trophies:

- Trophies are provided for all the T-ball and Rookie (6U) players. Coaches/Team parents will be notified when they're ready for pickup toward the end of the season.
- For Varsity (7-8U) and older divisions, championship rings are given to the two teams who win 1st and 2nd during the regular season and the two teams who win 1st and 2nd in the playoff championship.

Uniforms:

Coaches will be contacted by Trendsetters when jerseys are ready for pick up.

Trendsetters

12999 Murphy Rd. Suite N3, Stafford, TX 77477 (832) 687-2407

Join our facebook page and follow FCLL on social media:

FCLL Parent Volunteer Page:

https://www.facebook.com/share/g/xMnvNUEh6FAvhhZ1/

FCLL Facebook: https://www.facebook.com/firstcolonyll

FCLL Insta: www.instagram.com/firstcolonyll

Enroll as a Volunteer:

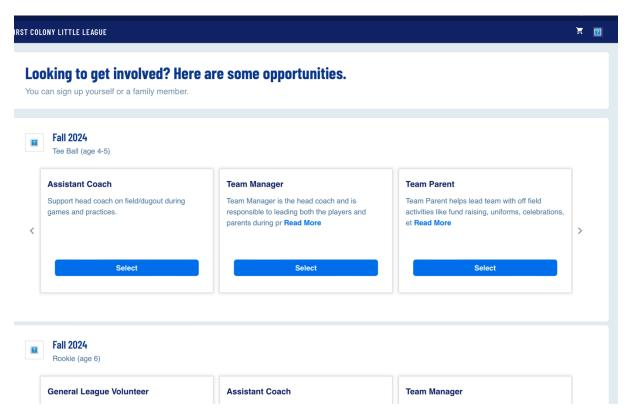
1.Go to fcll.net



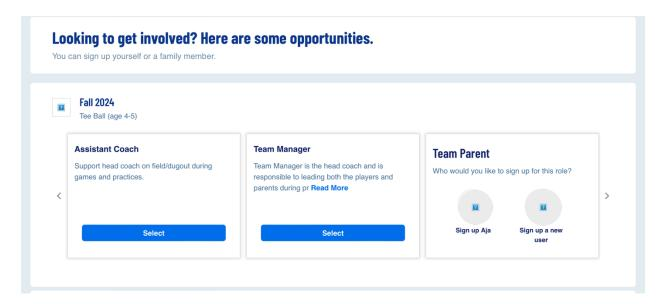
2. Click on the registration info tab and select volunteer opportunities

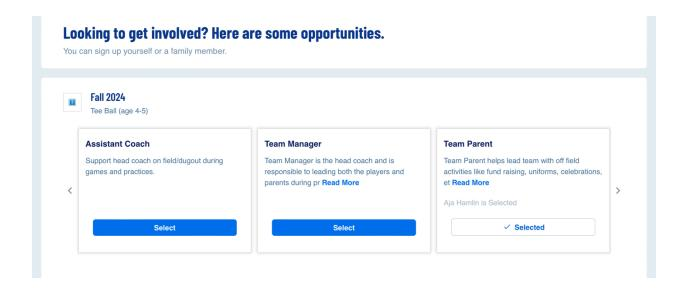


3. Once you select sign up, you will be forwarded to the bluesombrero.com. Select your division and click on Team parent

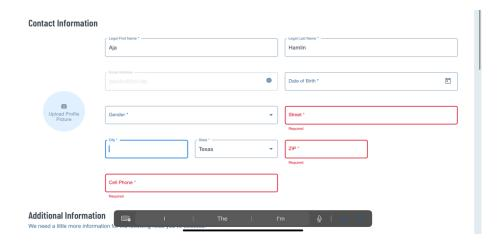


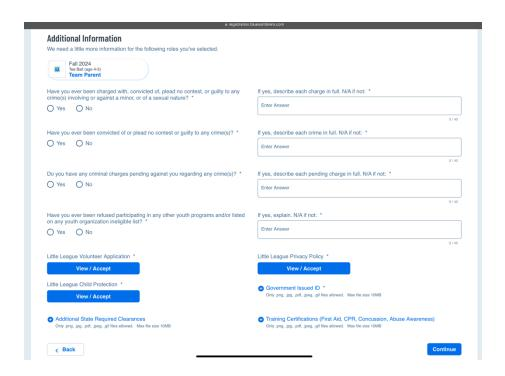
4. Select your name or new user



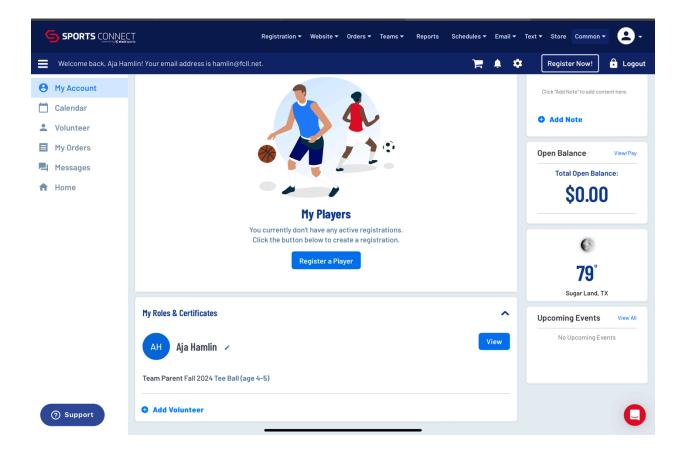


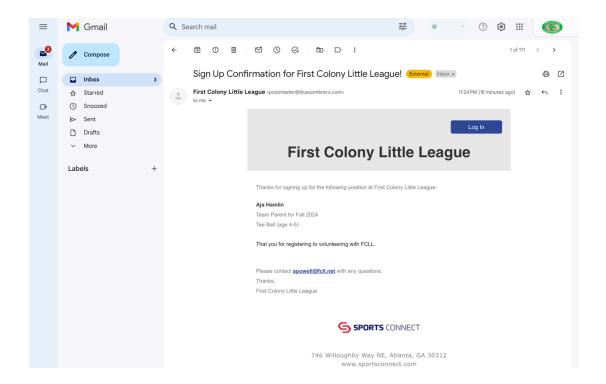
5. Fill out questionnaire





Once completed, you should see this screen. You also will receive a confirmation email





Background Check:

All volunteers must complete their background check, even if you have previously done so. You will receive an email in the next few days to do this. Once your background check is cleared, I will be able to add you to your team's roster.

Please send me an email (<u>Hamlin@fcll.net</u>) or a DM through the FCLL social media pages once you have confirmation that your background check is cleared. Send me your team name, division and your name so that I can add you to your team's roster.